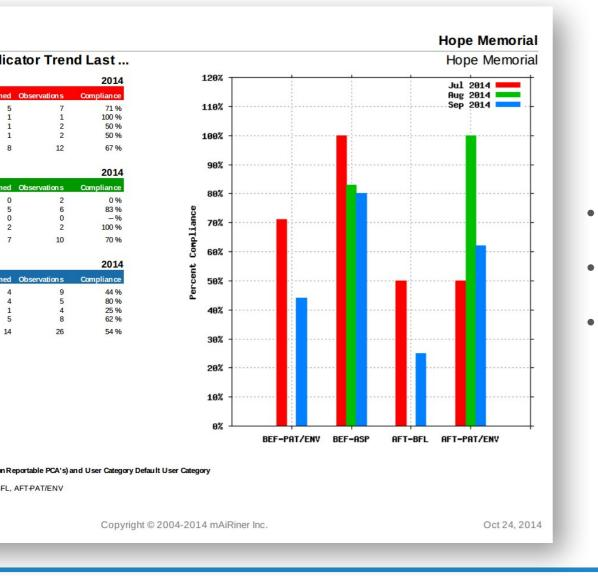
clearP

Infection Prevention and Control Solutions

clear**P4TH**

Dashboard	Hand Hygien	e 🔻 Authentica	tion 🔻 Reports 🔻	About			
Hope Memorial							
Filter By:	Hope Memori	ial (Account) 🗸 🗸					
Overview Year	To Date	:	Compliance By Ty	уре		:	c
Audits	7		BEF-PAT/ENV	%	0/0]
Performed	35	🔺 92 %	BEF-ASP	%	0 / 0		
Opportunities	38		AFT-BFL	%	0/0		
Indications	59	Compliance to Da	te AFT-PAT/ENV	%	0 / 0		
Last Audit Completed	10 h 56 m						
Compliance by	Patient Care A	Area	Lowest Complian	ce By HCP		:	н
HOSPA 6 West	50 %	2/4	Nurse	94 %	29 / 31		Oth
HOSPA 2 South	75 %	3/4	Other	100 %	2/2		Nu
HOSPA 1 South	100 %	1/1					
HOSPB 32 North	100 %	3/3					
HOSPB 35 East	100 %	9/9					
Compliance By	Observer		Overview By Mon	ith			c
Jef Brink	-13 %	11 / 14	Audits	7			Thi
			Opportunities	38) %	Las
			Last Audit Completed	10 h 56 m			, Thi
					Change	This Month	1 Las
			Next R	Refresh in 51 :	seconds		

Agenda



- Why Audit / Impact of Outbreaks and Infections
- What is clearPath
 - Introduction to cp2go and clearPath

Just Clean Your Hands

BEF-PAT – Before Patient Contact / Environment BEF-ASP – Before Patient Aseptic

- **AFT-BFL After Body Fluid**
- **AFT-PAT After Patient Contact / Environment**



Impact of Outbreaks and Infections

				<u>n out, admin</u> arch	Help 🔊 💟
es 🗸 Repo	orts 👻 P	references 🗸			
				Hope I	Vernorial 🖭
			Ne	ext <u>Refresh</u> in	49 seconds
	- A	Compliance By Fa	acility		fr -
111 / 160		HOSPA	73 %	258 / 353	
6 / 8]			
30 / 35]			
139 / 181]			
0 / 0]			
CP	ş, -	Highest Complian	nce By H	ICP	fr -
13 / 22		Physiotherapist	95 %	20 / 21	
12 / 17		Environmental Services Worker	80 %	32 / 40	
21 / 29		Phlebotomy	76 %	16 / 21	
9 / 12		Nurse	76 %	121 / 160	
121 / 160		Other	75 %	9 / 12	
					6
		Compliance			<i>f</i> = −
• •	C 0/	This Quarter	73 %	258 / 353	
- 🔶 - 2	. 6 %	Last Quarter	82 %	756 / 925	
Chan	ge This Month	This Month	73 %	258 / 353	
		Last Month	76 %	174 / 230	
					View Trend
Update : In P	rogress				
			_		

- HAI's Increases average length of stay between 7 9 days
- Average cost per infection of \$ 20,000 \$ 25,000 (Patient Isolation, Increased Medicines, PPE Equipment, Post Clean up)
- 1 % increase in Hand Hygiene compliance = \$ 39,000 savings
- Who pays for what?... % Insurance Co. vs % Hospital Balance Sheet
- USA Medicare /Accountable Care Act... (2% withhold payments for HAI's)

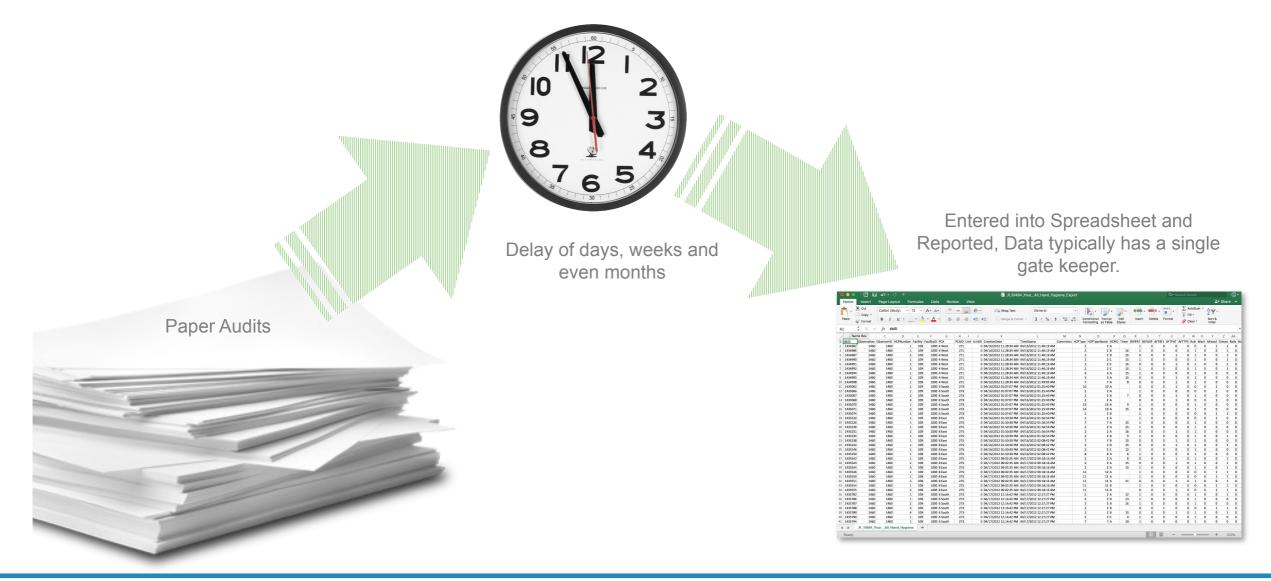
(Performance Standards linked to Federal payments)

• Sr. Management Bonus... 5% tied to Hand Hygiene Compliance

clear P TH

• Required by Law Report

Legacy Auditing Process

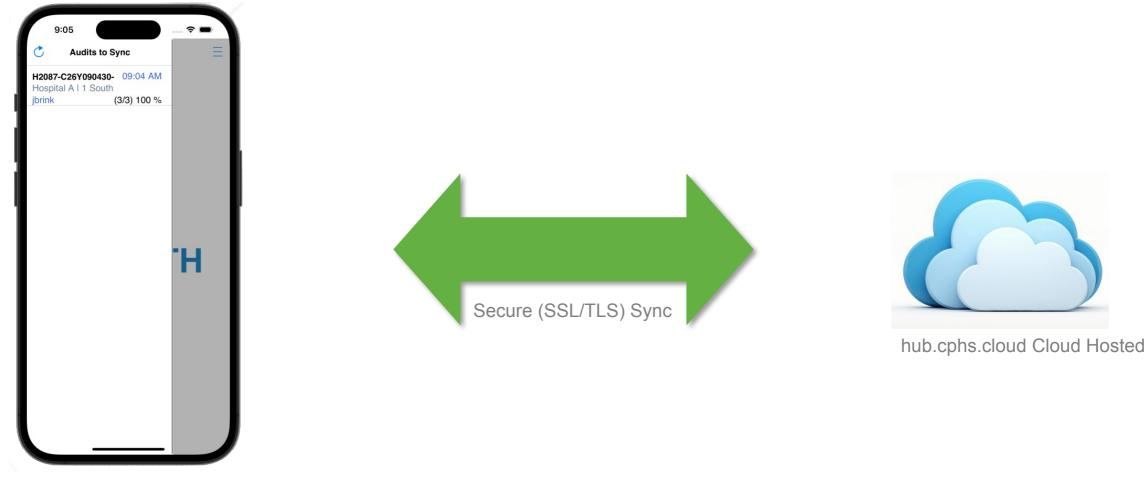


What is ClearPath?

- clearPath is a system for collecting, managing, reporting and distributing :
 - Hand Hygiene Compliance (Direct Observation)
- clearPath consists of two parts
 - the cp2go software on a tablet or smart phone
 - and the clearPath appliance
- cp2go is used to for auditing, data is sync'd to clearPath with the push of a button.
 - Windows Desktops and Tablets
 - Apple Phones and Tablets (iPhones, and iPads)
 - Android Phones and Tablets (coming soon).



What is clearPath?



cp2go Application iPad, iPhone, Windows Tablets and Desktops, Android Tablets and Phones.



cp2go Introduction

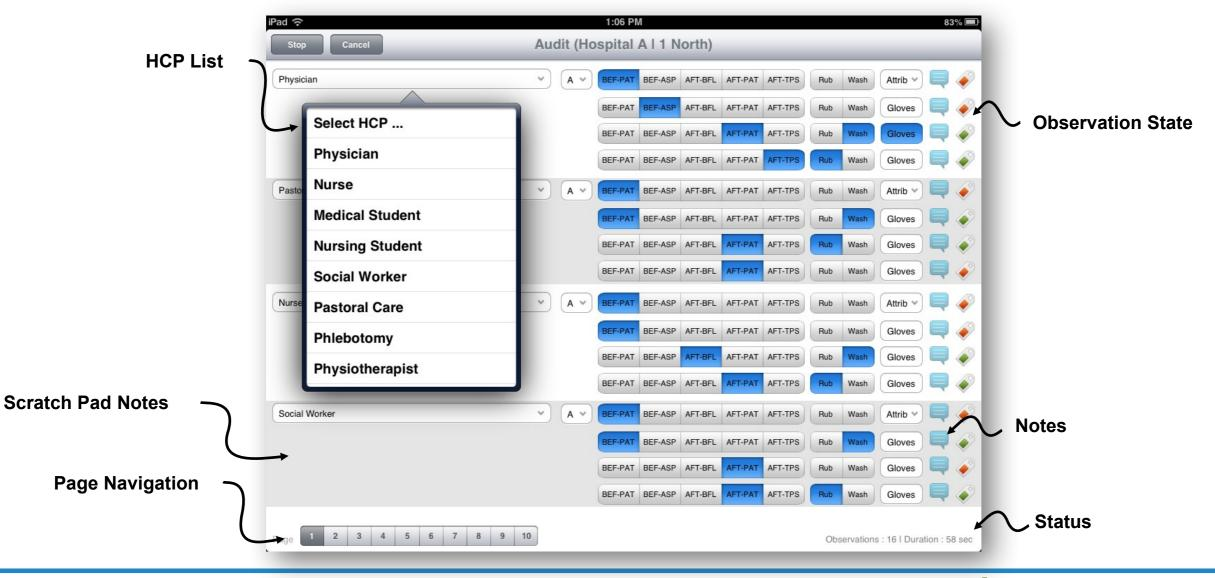
cp2go Auditing Software

- Support for all major mobile platforms (Apple, Windows, and Android will be released this year)
- Audit and sync... with no delay. (Report audited data immediately)
- Maximize auditing time
- Provides consistent interface across platforms
- Easy to learn and easy to use interface (follows Just Clean Your Hands four moment and WHO's five moments of hand hygiene)
- Provide instant feedback to units
- No Persistent network connection required

Current TabSession NameH2087-C26Y090430-0AuditorjbrinkFacilityHospital AUnit1 SouthTarget0 of 30Completed0Add Observation>Close Session>	9:04	÷ •
AuditorjbrinkFacilityHospital AUnit1 SouthTarget0 of 30Completed0Add Observation>	Curr	ent Tab
FacilityHospital AUnit1 SouthTarget0 of 30Completed0Add Observation>	Session Name	H2087-C26Y090430-0
Unit1 SouthTarget0 of 30Completed0Add Observation>	Auditor	jbrink
Target 0 of 30 Completed 0 Add Observation >	Facility	Hospital A
Completed 0 Add Observation >	Unit	1 South
Add Observation >	Target	0 of 30
	Completed	0
Close Session >	Add Observation	>
	Close Session	>



cp2go Auditing Screen



cp2go Sharing Results

- Share audit results with staff (no need to sync, does not require a network connection)
- Only shows HCP types seen during the audit
- Single line for each HCP Type
- Breaks out the data by moment and provides totals
- Show a summary of the comments collected
- Print summary to an Air Print compatible printer

Sharing Audit Summary After Sync'ing

- Send audit summaries with clearPath
- Automatically send audit summaries

k					12							
					Summ	nary						Pri
Audit Summary	y for H202	28-K15	0205618	8-0								
Facility : Patient Care Area : Session Name : Observer : Date :	Hospital A 1 East H2028-K15 jbrink Sunday Nov			6 PM			Acti	npliance : ve : nplete Obs	servations :			48 % 23 23
HCP	BEFPAT		BEFASP		AFTBFL		AFTPAT		AFTTPS		Total	
Physician Nurse Medical Student Pastoral Care	1 of 2 1 of 5 0 of 1 1 of 1	50 % 20 % 0 % 100 %	0 of 0 1 of 2 0 of 0 0 of 1	% 50 % % 0 %	0 of 1 1 of 1 0 of 0 1 of 1	0 % 100 % % 100 %	0 of 1 2 of 3 2 of 2 1 of 1	0 % 67 % 100 % 100 %	0 of 0 0 of 2 0 of 0 0 of 0	% 0 % % %	1 of 4 5 of 12 2 of 3 3 of 4	25 % 42 % 67 % 75 %
Total	3 of 9	33 %	1 of 3	33 %	2 of 3	67 %	5 of 7	71 %	0 of 2	0 %	11 of 23	48 %

Note : Only Observed Health Care Providers are Shown.



clearPath Dashboard

							<u>gn out, admin</u> earch	<u>Help</u> 🔊 💟
ygiene 👻	Authentication 👻	Servic	es 🗸	Reports 👻	Preferences 👻			
							Hope	Memorial 🖭
Area All	A					N	lext <u>Refresh</u> i	n 49 seconds
	Compliance By 1	Гуре		F	Compliance By	y Facility		- vife
72 0/	BEF-PAT	69 %	111 / 160	0	HOSPA	73 %	258 / 353	
137	BEF-ASEPT	75 %	6/8	в				
mpliance to Da	te AFT-B.F	86 %	30 / 38	5				
	AFT-PAT	77 %	139 / 18	1				
	AFT.P.SURR	%	0/0	0				
ş	 Lowest Compliant 	nce By H	CP	ş	Highest Comp	liance By I	НСР	<i>fr</i> -
	Nursing Student	59 %	13 / 22	2	Physiotherapist	95 %	20 / 21	
	Tray Passer	71 %	12 / 17	7	Environmental Servic Worker	es 80 %	32 / 40	
	Physician	72 %	21/29	9	Phlebotomy	76 %	16 / 21	
	Other	75 %	9 / 12	2	Nurse	76 %	121 / 160	
	Nurse	76 %	121 / 160	0	Other	75 %	9 / 12	
ş	 Overview By Mor 	nth		F	Compliance			Ju -
	Audits	31	_		This Quarter	73 %	258 / 353	
	Opportunities	353	-	-2.6 %	Last Quarter	82 %	756 / 925	
	Last Audit Completed	02 d 04 h	•	Change This Mo		73 %	258 / 353	
	Last Addit Completed			Change This Mo	Last Month	76%	174 / 230	
								View Trend

Period : Fiscal Year "Update : In Progress

- Filter by Facility or PCA
- •Automatically updates
- •Selectable period
- User categories
- Indicator types
- Configurable widgets
- Public dashboard option

clear P < TH

Setting Audit Targets

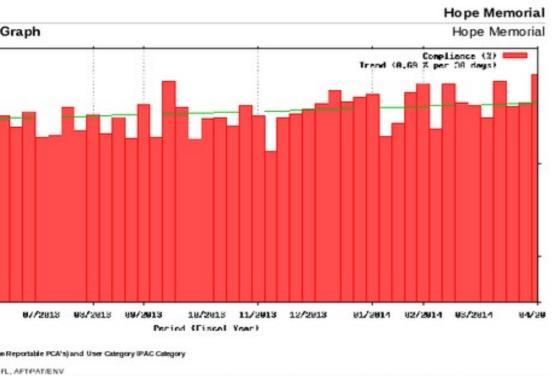
							o <mark>ut, admin Help</mark> [[] arch	2 🔊 💟
Hand Hy	ygiene 🔻	Authentication 🔻	Services 🔻	Report	s 🔻 Prefe	rences 🔻		
							Primary Ac	count 🖭
	\$						Entries per page	10 🛊
	Per	riod : Fiscal Year	\$					
Actual		Compliance	+/-	Status	Target Re	minders	Last Audited	Action
(52 / 04)	CE 0/							m
(53 / 81)	65 %			•				
(4 / 4)	100 %			0	4	Ø	02 d 20 h	<u>4</u>
(7 / 12)	58 %		(8)	0	20	Ō	07 m 08 s	9
			(587)	•	599	Ō	07 d 05 h	Q 🔟
			(584)	•	599	Ō	03 d 02 h	Q 🕅
			(583)	•	599	Ō	07 d	Q 前
			(599)	•	599	Ō		Q
			(599)	•	599	Ō		Q 前
			(599)	•	599	Ō		Q
(5 / 6)	83 %		(114)	•	120	Ō	07 m 08 s	Qm
(12 / 16)	75 %		4	0	12	Ō	01 m 31 s	Qm
				-		-		e mil
Last								

- Keeps you on track
- •Set goals per unit
- •See progress while auditing in cp2go
- •Weekly Reminders



ſ							sign out, admin Help 💀 🔝 💟 Search
ounts 🔻	Hand Hy	giene 🔻	Authent	ication 🔻	Services 🔻	Reports 🔻	Preferences 🔻
							Primary Account
tegories	Indicators	HCP	Period	Output		Define a Repo	ort
							AiRiner Report Definition select a report type
AC[5]% %	PCA% %TY	(PE% %P	RD%		8	description is a	report a custom name. Providing a report optional. By default all report definitions are
onal Rep	ort Title					set to Public.	
	e Indicators B	v Patient Ca	are Area		\$	Report Type E	Examples
pe Memoria		y rutiont of			÷	To view examp	oles of the report types click here.
olic					•	Report Defin	ition Summary
ne					\$		Your Hand Hygiana Ind. nt Caro Area
rchable Ta	ads					Name	Your Hand Hygiene Indnt Care Area Fiscal Year
	-30					Tags	None Defined
Pre	v N	ext	Cancel	Apply	Done	Туре	Hand Hygiene Indicators By Patient Care Area
						Owner	Public
						Scope	Hope Memorial
						Reportable	Reportable and NonReportable PCA's
						Categories	Default User Category
						Indicators	BEF-PAT/ENV, BEF-ASP, AFT-BFL, AFT- PAT/ENV

- Report Definitions (Setup your reports and let them run)
- Report Distribution
- Report Cloning and Archiving
- Public and Private Reports
- Run Automatically
- Filter By (Category, Facility, Unit, Group, Report Type, Period, Owner, Running, Stale Reports)



n, Nursing Student, Social Worker, Pasteral Care, IV Team / Blood Collection, Physiotherapid/ OT, Environmental Services Worker, Patient Transporter, Radiology ry, PSA, PSW, PCA, Other, Volunteers, SPD Worker, Nurse Practitioner

Copyright © 2004-2014 mAiRiner Inc.

Mar 30, 2014

- Over 80 Report Styles
- Standard Ministry Reports
- Trend, Table, and Charts
- XML, HTML, CSV, Excel, PDF
- Dynamic Report Periods
- Dynamic Report Names
- Selectable Dates and Periods

clear**P<TH**

• Customizable Legends

Hope Memorial				
Hope Memorial				Ρ
Compliance	% Con	Total Observed	Performed	
	100 %	14	14	
	97 %	476	462	
	93 %	62	58	
	100 %	15	15	
	100 %	7	7	
	89 %	205	183	
	96 %	306	296	
	95 %	394	378	
	91 %	107	98	
	97 %	4176	4091	
	97 %	833	812	
	92 %	63	58	
	78 %	14	11	
	100 %	2	2	
	100 %	25	25	
	95 %	559	536	
	98 %	390	385	
	84 %	25	21	
	96 %	277	267	
	90 %	62	56	
	94 %	280	265	
	91 %	24	22	
	96 %	8316	8062	

table PCA's) and User Category Default User Category

PAT/ENV

ng Student, Social Worker, Pastoral Care, Laboratory, Physio/OT/Speech, Housekeeping, Transporter, Diganostic Imaging, Respiratory Therapist, Dietician / Pharmacy, EMS, Volunteer, Family / Visitor, ECG, Radiation Therapist, Clerk

Copyright © 2004-2015 mAiRiner Inc.

Oct 15, 2015



											Нор	e Mem	orial											
mary											Hop	e Mem	orial	Норе Мето	rial									
ENV			BEF-AS				AFT-B				AFT-PA			Hope Memor Hospita										
Total	%			Total	%		Missed	Total	%		Missed		%											
2608	82 78	111 40	105 23	216	51 63	250	110	360 71	69 89	2200 477	462 78	2662 555	83	יאראר אלא צרור אבאר אבר די לא די איאר אידער איז										
531 118	78	40	23	63 0	0	63 25	0	25	100	53	78 14	67	86 79	· // NV · V/ (LAF - LA V/ V - LA V/ A - LA V/ A - LA V/ V - LA V/)).										
86	74	2	0	2	100	8	1	9	89	79	14	97	81	עיין אוארא און און און אווער אווער אויין אוויר אווי										
00		-		-	100		-	Ŭ	00		10		01											
														╶╎╌╌╴╢┊╄╓┶╽┚╲╭╬╎╴╴╴╴┖╌┊┊╹╴╴┧╹╧╌╸╴╹╌╢╴╴										
AFT-PAT/E		PAC Catego	ry											· / · · · · · · · · · · · · · · · · · ·									lope Memori	al
	ent, Social	Worker, Pa	storal Care, N	ledical Resi	dent, Phys	iotherapist,	Environme	ental Service	es Worker, F	Patient Trans	porter, Ra	diology Tech,			um	mary							Hope Memor	
															ul	Aug	Sep	Oct	Nov	Dec Ja	an Feb		Goal (M/A) To	- 11
		Сору	right © 20	04-2014	mAiRin	er Inc.						Mar 28	8, <mark>201</mark> 4										8/100 -	
														·····		••••	16				4		8 / 100	0
				20%														11	10	1077 (S. 1077)	17 12	20	8 / 100 8 / 100 -	97
															.8	61	42	76	81	1	63 74	64	8 / 100 6	
				10% -										Physician ——				75	55		44 47			
				0%				-						Nurse —			27	/5		00	44 47	73	8/100 5 8/100 -	
				04/20	15 0	95/2015	06/2	2015 (07/2015	08/2	015	09/2015	10/2	5 11/2015 12/2015 01/2016 02/2016 03/2016	1	26	9	17	26	31 3	30 47	29	8 / 100 2	
			Perio Filter			2015 to Mar			able PCA's) and Liser	Category	IPAC Catego	rv.											
			Creat	ted : cators :	05/13/20 BEF-PA	16 02:53:26	6 PM	FT-BFL, AF			calegory	in no oalogo	,		0	63	69	117	71	100 7	71 71	81	8 / 100 8	
				Riner™	, njuoto						Copyr	ight © 20	04-2016	AiRiner Inc. May 13, 2	2016									
														Physician, Nurse, Medical Student, Nursing Stude HOP: Tech, Respiratory Therapist, Dietician, PSA, PSW	lent, Social Worker, V, PCA, Other	Pastoral Car	e, IV Team	/ Blood Collecti	ion, Physiothe	erapist, Enviror	nmental Services	Worker, Patien	Transporter, Radiology	
														Owner : Admin Legend : Below Target Goal Meeting or Exceeding	g Target Goal. Goal	(M/A) = Goal	I (Monthly)	Annual)						
														mAiRiner™				14 mAiRine	er Inc.				Apr 04, 2)14
															_	-	-	-	-	-	_	_		
																		C		5	rE		ΤН	

Report Distribution

- Unlimited lists
- Flexible scheduling (Daily, Weekly, Day of Week, Monthly, Quarterly, etc – 30 predefined periods)
- Include any defined report
- Customize the subject and email body
- Ability to execute any time (i.e. off schedule)
- Delay monthly reports by set amount of days (i.e. send on the 5th of month)

General	Mail	Reports
Name		Week In Review Report
Active		
Account		sigmalQ
Owner		jbrink \$
Frequency		Sundays
		Apply Done Cancel

clear P TH

uLearn



Title	Getting Started with cp2go
Description	cp2go iPad setup and auditing resource.
Tags	cp2go,Auditing,IOS,Windows,Android
Editions	[Community, Professional, Enterprise, Ultimate]
Author	Shirly Brink

Links

1) clearPath 2) cp2go for Windows

Transcription

Welcome to m2go.

In order to get started, you'll need to download our free app that's available of bar at the top to search for m2go. Enter. Once you find our app you can click icon with the down arrow to start the installation. Once the m2go app is instal

m2go requires three pieces of information for setup. You will need your marin password. These three pieces of information are available from your system a

I'm going to show you what auditing on the iPad looks like.

For the purpose of this demonstration I'm using "Vintage Health Care" so my

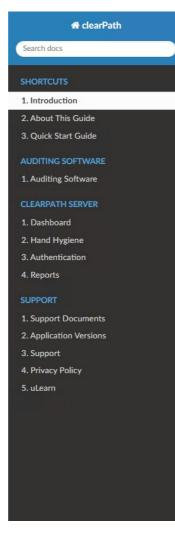
Click Here For More ...

- •Online training built into clearPath
- Includes resource links
- Integrated into help
- Transcripts
- •Content is searchable
- Content is updated automatically

clear P < TH

Getting Help

- PDF and HTML help
- Context sensitive
- Built into clearPath



* » 1. Introduction

View page source

1. Introduction



We recognize that there are a number of different Hand Hygiene auditing solutions on the market, so we thank you for purchasing clearPath. clearPath was designed to be easy to use, accurate and reliable. We believe you will find clearPath to be a application that reduces the amount of time to conducting audits and makes your compliance data easy to access and report.

If the size of the manual is a bit over whelming we would recommend that you concentrate on the Quick Start section. You can always go back and refer to the manual later to familiarize yourself with the other features and functionality.


🛾 Tip

If you have noticed that we have omitted something from the manual or you find the content confusioning or unclear, please let us know by dropping an email to support@clearpathhealthsolutions.com.

G Previous

Next O

Support





Benefits to Your Organization

What does clearPath offer your Organization ...

- Simplified and Consistent Auditing Experience
- No transcription errors (no transferring data from paper to spreadsheet)
- No hassle reporting. Predefine reports and let clearPath send you the data.
- Real Time Access to Compliance Data
- No more guessing where to audit next. Set up auditing goals in clearPath and let the system tell you where to audit next
- Have your compliance data more accessible through our data sharing features like Public Dashboard, Digital Signage, RSS Feeds, corporate intranet integration.
- Monitor all moments of hand hygiene compliance
- Monitor glove usage as well as other attributes





Questions

